

Every Day Made Better®

A Hot Spring[®] spa is your personal retreat. It's a well of inspiration from which you can draw at any time - helping you be at your best. Set aside time each day to refocus, refresh and connect with what matters most.

Better Self

Warm water, buoyancy, and massaging jets can provide a unique sense of personal well-being. It's a special place for you, where the rigors of everyday life are on pause. It prepares you for the day ahead and helps you unwind and sleep better at night. Here, you discover your best self.

Better Relationships

Spa time with others helps you discover deeper connections and have more meaningful conversations. This is where you can open up and strengthen your bonds. The benefits flow well beyond just your time in the water, it fills your life with moments that fuel your best relationships.

Better World

In your Hot Spring spa, you slow down to enjoy the natural world sometimes missed in the day-to-day rush. Rediscover a starry summer night, a harvest moon, or falling autumn leaves. Time spent outside, immersed in the warm water of your Hot Spring spa, changes your view of the world. You reconnect with what's important and rediscover how much beauty was in front of you all along.

What Makes a Hot Spring Spa Better?

Over four decades, Hot Spring Spas earned its reputation as a leading brand and has sold well over one million hot tubs. We believe our products can enhance your life. Making that true is what defines Hot Spring Spas. Our mission is to provide you with The Absolute Best Hot Tub Ownership Experience® with unparalleled massage, innovations that take the worry out of water care, and energy-saving features that keep operating costs low. With a Hot Spring spa, you can relax and see your days, your nights and yourself in a whole new light.



Wellness Awaits You

With a Hot Spring spa at home, the restorative benefits of hydrotherapy are yours whenever you desire. As a daily ritual, your hot tub can become the foundation of a wellness lifestyle, helping you feel better-physically, mentally and emotionally.

The Highlife® Collection

You take every opportunity to do what's best for you and your family. With that in mind, we designed the Highlife Collection with advanced engineering, stunning looks and luxury appointments for your ultimate enjoyment.

The Pinnacle of Design

When done right, great design enhances your experience. Each model in the Highlife Collection represents the culmination of our more than 40 years of design and engineering advancements with beauty, form and function you'll only find from Hot Spring®.

Leading the Way

Our mission is to provide you with *The Absolute* Best Hot Tub Ownership Experience®. Over the decades, Hot Spring has led the way in hot tub innovation with a host of patents and proprietary features that all focus on delivering that experience.

Highlife Collection spas are designed ready to use the optional FreshWater[™] Salt System, a breakthrough innovation that takes the worry out of water care. When combined with 100%

no-bypass filtration and Tri-X[®] filters, standard on every model, you have our best spa water possible.

Other standouts include exclusive Moto-Massage® DX jets, the EnergySmart® System with No-Fault® heater, multi-layered full-foam insulation, wireless touchscreen remote and durable, low-maintenance siding in six designer finishes.

These features and more are detailed in the pages that follow. Once you discover what makes a Hot Spring spa better, you'll have fun choosing from nine models that range in size, shape, seating options, and color combinations. With all this, the Highlife Collection represents the best of the best from the world's #1-selling hot tub brand.



Worry-Free Water Care FreshWater[™] Salt System ready for our best spa water possible with less effort



Envoy® shown with Alpine White shell and Bronze cabinet




100% Water Filtration

Exclusive no-bypass filtration system and long-lasting Tri-X[®] filters help keep water crystal clear



Unique Massage

One-of-a-kind Moto-Massage® DX moving jets provide two powerful water streams that sweep up and down your back



Super Energy Efficient

Full-foam insulation and Energy Smart® system for low operating costs





Easy Operation

Wireless remote control operates spa functions from anywhere in the spa and up to 30 feet away



Built for Years of Use


Polymer support structure and base pan for durability and long life

Visually Stunning

The Highlife® Collection takes beauty to a new level with a distinctive color palette and exquisite styling. Unique cabinet design and thoughtfully sculpted shells create a look that's more like furniture than a hot tub. A waterfall-like detail on the corners cascades from the shell to the base, integrating the surfaces. It all works together to create a beautiful focal point in your space.

Six cabinet finishes include textures and tones influenced by wood, metal and stone. Combine those with a variety of designer-selected shell color combinations and you can create a look that's just right for you, from traditional to cutting-edge contemporary.





Walnut & Driftwood

With their subtle grain pattern and natural color tones, these two wood-pattern options complement a wide range of home and patio styles.

Bronze & Brushed Nickel

A metallic sheen in the Brushed Nickel comes to life when sunlight reflects on its textured finish. A satin finish on the Bronze siding creates an exciting backyard focal point.

Sandstone & Shale

The embossed textures and subtle color flecks on these options are suggestive of stone. Both are a perfect complement to natural hardscape environments.

Water Care Like No Other

Your time is too valuable to spend it fussing with hot tub chemicals. The FreshWater[™] Salt System is a breakthrough innovation that takes the guesswork out of keeping water clean, so you can spend more time enjoying your spa.

Simple and Intuitive

Water is sanitized with a titanium cartridge that automatically generates chlorine from salt. Simply set the chlorine output level with the touch of a button.

The system operates through the hot tub's main control panel. Easy-to-read, on-screen messages take out the guesswork by showing you how everything is working and what adjustments might be needed.

Natural-Feeling, Longer-Lasting Water

Forget about harsh odors, itchy skin and irritated eyes because chemical usage is reduced. Water is softer and feels natural.

And it conserves water, too. When properly maintained, water life is extended, reducing the need to drain and refill your spa for up to 12 months - that's up to three times longer than other systems.*

Easy Spa Ownership

The titanium cartridge lasts four months and requires no maintenance. When it's time to replace it, you can do it in seconds without tools and without draining the water.

The FreshWater Salt System will change the way you use your hot tub by taking the worry out of water care. With water that's always hot and ready to use, you'll spend less time maintaining your spa and more time using it.



The maintenance-free cartridge can be replaced in seconds, without tools.



One 3-pack of cartridges provides a year's worth of water care.*



For the ultimate water care solution, add a FreshWater Aq+° silver ion cartridge to further reduce the need for chemical sanitizer.**

^{*}Many factors affect the life of spa water, such as bather load and water chemistry. When spa water is properly maintained considering these factors, a 3-pack of cartridges will keep water clean and clear for up to a full year. **Available in the U.S. only.





Best Spa Water Possible

Clear, clean water is essential for a great spa experience. Every spa in the Highlife® Collection includes our best water care technologies and is built ready to use our proprietary FreshWater[™] Salt System to help ensure your water is at its best.

100% No-Bypass Filtration

All the water in your Highlife Collection spa is filtered all the time. In other spas, water bypasses the filters when the jets are on – which is when you need filtered water the most. Depending on spa size, each model includes up to five filters and enables all the water to pass through the filters, even when the jets are running.

Tri-X[®] Filters

These high-flow filters use exclusive three-dimensional technology to filter

significantly more water than standard paper filters, which makes them an important part of our 100% no-bypass

filtration system. This design provides more effective filtration area compared to any paper filter of the same size, so they don't require cleaning as often. When needed, you can put them in the dishwasher for convenience.







Massage That Makes Your Day

Each spa includes up to seven unique jet types and at least one Moto-Massage DX jet. But what makes Hot Spring® spas special is our 40-plus years of hydrotherapy expertise. The result is a distinctive jetting experience with the right amount of pressure and massage targeted for different muscle groups.



Personalized Control

Every jetted seat in a Highlife Collection spalets you personalize your massage.

With a simple turn of the jet face, the

Comfort Control® system dials in your ideal

mix of air and water for a powerful massage or just a soft touch. Use the SmartJet® system to direct flow to specific groups of jets, or to all of them at the same time.

Comfort That Fits You

A great massage needs comfortable seats. Ergonomically designed shells are shaped to fit the body's natural contours and position you to relieve pressure and stress. Combined with a spacious footwell and integrated pillows, you can truly relax in comfort.





Super Energy Efficient

Your spa will be there – hot and ready – when you need it. Our comprehensive EnergySmart® system uses a series of innovations to keep spa water at your desired temperature while keeping energy costs to a minimum.

High-Density Foam Insulation

The same material found in commercial freezers is applied in multiple layers of varying density. This exclusive technique helps eliminate gaps and voids in the foam to maximize energy efficiency.

Hot Spring[®] Spa Covers

We manufacture our own spa covers to ensure a tight seal that locks in heat. The dense foam cover features child safety locks and is UL-listed to ASTM standards for safety. Highlife® Collection spas feature an energysaving hinge seal, which prevents heat from escaping at the center of the spa cover.

No-Fault® Heater

A titanium housing and heater element maximize heat transfer to the water and deliver unmatched corrosion resistance. In fact, our patented No-Fault heater is warrantied for five years, regardless of water chemistry.

SilentFlo 5000° Circulation

A dedicated pump continuously circulates spa water, 24 hours a day, and uses less energy than a 40-watt light bulb. This eliminates the need to rely on high-powered jet pumps to circulate water, reducing energy costs and wear.

Recycled Heat


Our patented pump shroud captures heat generated in the spa's equipment compartment and transfers it to the water to reduce energy consumption.

Insulated Base Pan

Structural ribbing on the bottom of the spa increases energy efficiency by creating insulating air space and minimizing contact with cold ground.

Energy Costs

Actual energy costs depend on spa model, how often you use it, the set temperature, outside temperature and the cost of electricity where you live. The table below estimates energy cost of a mid-sized Highlife Collection spa in heavy use. All models are certified to stringent California Energy Commission (CEC) standards and APSP 14, the national energy efficiency standard for portable spas.



Monthly Cost Estimates - Kilowatt Hours x Rate per Kilowatt Hour

Temp = Approx. Annual Mean Ambient Temp. in Degrees Fahrenheit kWh = Approx. Average Kilowatt Hours per Month to Operate Spa* Rate = Approx. Average Rate Charged per Kilowatt Hour in Dollars** Cost = Approx. Average Monthly Energy Cost to Operate Spa* Temp Rate Cost

City Miami, FL 75° 100 \$0.12 \$12.00 \$0.12 Las Vegas, NV 70° 122 \$14.64 Macon, GA 65° 144 \$0.12 \$17.28 \$0.10 166 \$16.60 Tulsa, OK 60° \$0.11 \$20.68 Seattle, WA 55° 188 \$0.11 Chicago, IL 50° 210 \$23.10 Casper, WY 45° 231 \$0.10 \$23.10 \$22.77*** Calgary, Canada 253 \$0.09*** \$0.13 International Falls, MN 35° 275 \$35.75 Fairbanks, AK 30° 297 \$0.24 \$71.28

* Based on a medium-sized Highlife Collection spa set at 102°F used 6 times per week, 15 minutes with the jets

on, 15 minutes with the jets off during each use. Testing conducted by an independent third party certified laboratory in a Controlled Environmental Chamber at multiple ambient temperatures using continuous Data Acquisition monitoring of watts, temperature and ensure data accuracy. Individual energy consumption will vary depending on water set temperature, actua consumer usage patterns, and actual environmental ** Based on rates from the U.S. Energy Information

Administration, November 2018, Rates are subject to change-check with your local electricity provider for the current rate in your area. ** In Canadian dollars; based on rates from the Albert

Legendary Quality

Dedication to quality has helped Hot Spring® Spas lead the industry for more than 40 years. The Highlife® Collection is the culmination of that legacy and represents our pinnacle of design and luxury. Underneath the beautiful exterior is a sturdy, polymeric substructure and base pan for durability and long life. It will never rust or rot.



The sides of the base pan are elevated to create a barrier to the elements. It also gives the spa its unique floating effect, which is made extra special with under-cabinet accent lighting.



Envoy® shown with Alpine White shell and Walnut cabinet

Soothing Sights & Sounds

Water Dances

Enhance your hot tub experience with the sights and sounds of the exclusive BellaFontana® water feature. Three colorful backlit arcs of water converge to create this elegant fountain that you will enjoy from inside or outside your spa. *Included on most Highlife Collection models*.

Light Your Night

Create subtle lighting on an otherwise dark night, or a medley of color for your next outdoor gathering. Our multi-zone Luminescence® lighting system lets you easily select custom lighting to suit your mood.









Advanced Controls, Simple Operation

Get lost in conversation, not timers or temperature settings. With advanced and intuitive controls, Highlife[®] Collection spas are easy to operate.

Set It and Forget It

The IQ 2020° spa control system makes your Highlife Collection spa simple to operate, with no programming required. To heat your spa, simply decide what water temperature you like, then set it and forget it. In the event of a power outage, the spa automatically resumes normal operation once power is restored.

Simple Operation

Highlife Collection spas feature a unique wireless touchscreen spa control that operates spa functions from anywhere, up to 30 feet away. The large waterproof, color LCD touchscreen serves up intuitive icons and menus that are easy to read by day or night.

Your Favorite Settings

Store your favorite light and jet settings then quickly recreate your customized setup with the simple press of a button.

Two-Way Communication


Take the quesswork out of spa ownership. Your control panel provides you with easy-to-read messages that advise you of how your spa is operating.

Ouick Clean

Perfect for a quick post-soak refresh, or when adding chemicals to the water, our convenient clean cycle circulates spa water for ten minutes.

Ready, Set, Soak

Be confident that your Hot Spring[®] spa is hot and ready before you even step outside. The On/Ready indicator lights, in the Hot Spring logo can be seen even with the cover on. These lights also serve as a helpful diagnostic tool letting you know when your spa needs attention.







Enhance Your Hot Tub Experience

Wireless entertainment adds another layer of enjoyment to your spa experience. You can add these dealerinstalled options at any time.

Bluetooth® Technology

Stream music and video from an online source or use your own library. The choice is yours with our easyto-use system featuring Bluetooth wireless technology.



High-Quality Sound

The sound system features a powerful amplifier and optional subwoofer, on some models, for increased volume and richer bass tones. Marine-grade speakers can be installed in the bar top. Enjoy audio from inside or outside the spa with these durable pop-up speakers.



High-Definition Hot Tubbing

Entertainment makes a big splash with an optional 22-inch highdefinition display. Watch the game or your favorite shows. HDMI and USB connectors accommodate a variety of streaming and cable devices. This monitor pairs with the wireless audio system.



Warm or Cool - It's Your Choice

On a cool, crisp night, there's nothing like relaxing in your spa with soothing warm water swirling around you. On a hot and sunny day, however, a cool, refreshing dip can be just as nice. With the CoolZone[™] Hot Tub Cooling System, your hot tub can heat *and cool* the water – something that is not possible with most hot tubs. As a result, you and your family will be able to use your hot tub more often throughout the year.

Spend More Time in Your Spa

Your hot tub is an investment, and it's important that you get the maximum usage and enjoyment from it. The CoolZone system increases your options by providing a greater temperature range than traditional spas.

Your Hot Tub Just Got Cooler

With the CoolZone system, your hot tub can provide you with more than just a warm, relaxing soak. Your Hot Spring® spa can also offer a fresh, revitalizing dip on a hot day after working in the yard. It

becomes a cool place for the kids to splash and

play* during the day and a warm-water retreat for you to unwind later that night. For serious athletes, the option to bring the temperature of the water way down can mean soothing relief for muscles after an intense workout.** The possibilities are endless.

Energy-Efficient Flexibility

Similar to the way air conditioning cools your home, the CoolZone system can cool spa water to as low as 60 degrees. And when you're ready to warm things up again, it works with your spa's heater and can efficiently raise the temperature in as little as a few hours while keeping your energy costs low.**



The CoolZone system also helps improve energy efficiency during normal hot tub operation, because it can reduce the amount of time the standard No-Fault® heater runs in order to keep the water hot. Depending on the ambient temperature where you live, this increased efficiency has the potential to add up to real savings over time.

Is It Right for Me?

The CoolZone system from Hot Spring is an excellent option for:

- Hot tubbers living in hot climates
- Grandparents and families with small children
- Athletes looking for cold therapy

The CoolZone system is a dealer-installed option on all Highlife® Collection spas. Contact your Hot Spring dealer for installation requirements and information.

*Never leave children unattended around water. **Depending on ambient temperature and other factors. Ask your Hot Spring dealer for details



Experience a New Level of Control

The innovative Connextion® remote spa control and monitoring system looks after your Hot Spring® spa when you can't and gives you instant access to your spa from virtually anywhere in the world. If you're on the go, want to enjoy a spa at a second home, or simply want the peace of mind that your hot tub is being monitored, the Connextion system is the ideal solution.



Technology That Simplifies Your Life

The Connextion system enables your spa to communicate with a computer or smart device through a cloud-based subscription service via your home Internet service. This patented* technology enables your Hot Spring dealer to monitor your spa, and our unique VirtualValet™ messaging feature alerts you and your dealer if your spa needs attention, so regular maintenance or service can be scheduled without delay – even when you are out of town.

Ready When You Are

The Connextion monitoring system offers convenient remote access to many spa functions from almost anywhere, so your hot tub can be ready when you want it to be. From your PC or via the free Connextion App downloaded on your smart mobile device, you can adjust water temperature, activate the jets, turn on the spa lock, check filter cleanliness, contact your dealer, and more.

Connextion System Features

- Global monitoring of spa systems
- VirtualValet messaging feature that can alert you and your dealer if maintenance or service is needed
- Remote access to spa controls

The Connextion remote spa monitoring system is available as a dealer-installed option on all Highlife® Collection models. Ask your Hot Spring dealer for details.

*US Patents #8,688,280 and #8,838,280





Easy Access for Daily Use

You will enjoy your spa more often with the added convenience provided by these Hot Spring[®] Necessories[®]. These products are specifically designed for your Highlife® Collection hot tub, so you can get the most out of your hot water experience. Don't compromise your warranty or your investment by choosing other brands. Insist on genuine Hot Spring Necessories.

Open Sesame

Our patented cover removal systems make opening and closing the spa cover easy. By eliminating the need to drag the cover on and off the spa, and keeping it from ever touching the ground, these systems can help extend the life of your cover. There are four systems available to meet your needs.



CoverCradle®

Let the CoverCradle do the heavy lifting for you! For the ultimate in ease, this robust system offers an ultra-smooth gliding mechanism and the power of dual pneumatic springs to support covers on even our largest spas. Requires 24" minimum clearance. (Actual clearance may vary depending on spa model and location.)




UpRite®

Ideal for tight spaces and recessed spa installations, the Uprite system also provides an element of privacy by holding your folded cover in a vertical position. Requires 7" minimum clearance. (Actual clearance may vary depending on spa model and location.)



CoverCradle II

The CoverCradle II uses a single pneumatic spring optimized for lighter covers and smaller spas. Requires 24" minimum clearance. (Actual clearance may vary depending on spa model and location.)



Lift'n Glide®

The Lift'n Glide is simple to operate: lift the cover, glide it back and enjoy. Requires 14" minimum clearance. (Actual clearance may vary depending on spa model and location.)

Step Up

Entering and exiting your hot tub is easy with custom-designed Hot Spring® spa steps that complement your Highlife® Collection spa. (Available summer 2019)





Polymer

Durable and lightweight, this step provides a stable entry point into your hot tub. The Polymer step is offered in multiple colors and is eco-friendly-made with 100% recyclable material.

Spa Side Complements

With these thoughtful spa additions, you can outfit your spa with everything needed for a great experience.



Spa Side Umbrella

Bring shade to your spa with the 360° rotatable spa side umbrella. Constructed from powder-coated aluminum and zinc-plated steel, this umbrella is rust-resistant with a base plate under the spa cabinet for stability. The 9'9" diameter canopy is available in Crème or Navy Blue.

Spa Side Towel Tree

Keep your towel within reach with this easy-to-assemble towel tree, constructed from powder-coated aluminum with a bronze finish that provides a stylish and convenient addition to your hot tub.



Spa Side Handrail

This handrail's base plate slips securely under the spa cabinet for stability, and conveniently swings over the top of your spa — making it easy to reach when entering or exiting. It also features a battery powered LED light for added convenience and safety at night.



The Absolute Best Hot Tub Ownership Experience®

We are passionate about making the world's best hot tubs and delivering an unparalleled ownership experience. Our hot tubs are consistently recognized for outstanding quality and value. Hot Spring® spas are made by Watkins Wellness®, an experienced team with an average employee tenure of a decade. This dedication and experience means unsurpassed quality, confidence and reliability for you and your family, and many years of enjoyment in your Hot Spring spa.

Your Hot Tub Connection

We are the only hot tub brand to sell more than one million spas—that means there are more Hot Spring spas in backyards than any other brand. In fact, some families are second- and third-generation owners! We are the brand of choice, sold in all 50 states, Canada and more than 70 other countries.



Watkins Wellness*

Feel good. Live well.

Watkins Wellness, the leader in hot tub and aquatic fitness products, is part of MASCO Corporation, a Fortune 500 company whose family of quality home products includes:









We have earned SpaSearch Certification for providing a superior ownership experience every year since the award's inception in 2005.

The Best Hot Tub Retailers

When you choose a Hot Spring spa, you choose leading-edge innovation in spa features and design, as well as trained professionals. Our skilled local retailers deliver unmatched customer care before, during and long after your purchase. We have the most extensive network of genuine, passionate and helpful retailers in the industry.

A Brand You Can Trust

For more than 40 years, we've built our reputation on quality, but you don't have to take our word for it. Hear from real Hot Spring owners, people just like you at HotSpring.com/Reviews.



Our Promise to You

Our warranty is comprehensive and straightforward, and we are proud to disclose it in detail. This is our pledge of quality to you.

- 7 Year Shell Surface Warranty
- 5 Year No-Leak Plumbing Warranty
- **5 Year Component Warranty**
- 5 Year No-Fault® Heater Warranty
- **5 Year Cabinet Warranty**
- 2 Year Light Assembly Warranty
- 1 Year Wireless Remote-Control Battery Warranty

Read full warranty at HotSpring.com/hot-tub-owners/hot-tub-warranty/highlife

The Highlife® Collection

	Grandee [®]	Envoy®	V anguard [®]	Aria [®]
Spa Models				
Seating	7	5	6	5
Lounge	No	One	No	One
Dimensions	8'4" x 7'7" x 38"	7'9" x 7'7" x 38"	7'3" x 7'3" x 36"	7'3" x 7'3" x 36"
Water Capacity	450 Gallons	390 Gallons	335 Gallons	325 Gallons
Jets	43	43	38	35
Moto-Massage® DX	Two	One	Two	One
Water Feature	Yes	Yes	Yes	Yes
Voltage	230v/50amp	230v/50amp	230v/50amp	230v/50amp

Sovereign®	Triumph™	Prodigy®	Jetsetter [®] LX	Jetsetter ®
6	4	5	3	3
One	Two	No	One	One
6'8" x 7'9" x 33"	7'9" x 6'2" x 33"	6'6" x 7' x 33"	7' x 5'5" x 33"	7' x 5'5" x 29"
315 Gallons	340 Gallons	290 Gallons	210 Gallons	200 Gallons
28	27	22	22	14
One	One	One	One	One
Yes	No	No	No	No
230v/50amp	230v/50amp	115v/20amp* or, 230v/50amp	230v/50amp	115v/20amp* or, 230v/50amp
		* Includes G.F.C.I. protected power cord		* Includes G.F.C.I. protected power cord

Highlife[®] Collection Color Palette

Chocolate



Shell choices

Cocoa step available for Walnut cabinet

Alpine White Ice Gray




Alpine White Ivory Tuscan Sun Desert Chocolate

Cocoa step available for Bronze cabinet




Alpine White Ivory

Cocoa step available for Sandstone cabinet







Actual colors and products may vary from print representation. See dealer to verify.

THE GRANDEE®

Seating for 7



Comfort for Everyone.

Need ample leg room and seating for up to seven? Look no further than the Grandee® —our largest Highlife® Collection spa, including two seats featuring patented Moto-Massage® DX jets. With an ample 38" depth and variety of seat depths, this hot tub is ideal for both smaller and taller users. The spacious interior makes it a crowd-pleaser that keeps the entire family connected.

See detailed specifications for the Grandee on page 42.



Model Features

- FreshWater[™] Salt System ready
- Two Moto-Massage® DX jets
- 43 total jets
- Open seating
- BellaFontana® water feature
- 8'4" x 7'7" x 38"
- 450 gallons



Model Features

- FreshWater[™] Salt System ready
- Moto-Massage® DX jet
- 43 total jets
- Lounge
- BellaFontana® water feature
- 7'9" x 7'7" x 38"
- 390 gallons

THE ENVOY®

Seating for 5



Roomy Lounger.

The generous footprint of the Envoy makes this our largest luxury lounge spa with room for five. The deep seats and full-body massage features include a Moto-Massage® DX jet and a captain's chair with wrist jets.

See detailed specifications for the Envoy on page 42.

THE VANGUARD®

Seating for 6



Draws a Crowd.

What's the best seat in the house? That's every seat in the Vanguard®. Open and spacious, this family-friendly spa fits six with plenty of leg room. A full-body massage awaits you with two seats featuring our patented Moto-Massage® DX jets, plus other targeted jet groups that soothe your neck, shoulders, back and feet.

See detailed specifications for the Vanguard on page 42.



Model Features

- FreshWater[™] Salt System ready
- Two Moto-Massage® DX jets
- 38 total jets
- Open seating
- BellaFontana® water feature
- 7'3" x 7'3" x 36"
- 335 gallons



Model Features

- FreshWater[™] Salt System ready
- Moto-Massage® DX jet
- 35 total jets
- Lounge
- BellaFontana® water feature
- 7'3" x 7'3" x 36"
- 325 gallons

THE ARIA® Seating for 5



Huge Statement. Just the Right Size.

With sleek exterior styling and seating for five, the Aria is a roomy spa that doesn't take up too much space, yet still boasts a 36" height and multi-level seating for taller and smaller hot tubbers. Plus, it has a host of hydrotherapy features including a lounge with a Moto-Massage® DX jet, calf jets and foot jets to relax you from top to bottom.

See detailed specifications for the Aria on page 42.

THE SOVEREIGN®

Seating for 6



Kick Out Your Feet.

The Sovereign is spacious enough for six adults to relax in comfort. The rectangular shape creates a roomy interior with a lounge seat on one side that features our patented Moto-Massage DX jet, plus calf and foot massage. The other side includes two luxurious corner seats giving you more ways to lean back and stretch out.

See detailed specifications for the Sovereign on page 43.



Model Features

- FreshWater[™] Salt System ready
- Moto-Massage® DX jet
- 28 total jets
- Lounge
- BellaFontana® water feature
- 6'8" x 7'9" x 33"
- 315 gallons



Model Features

- FreshWater™ Salt System ready
- Moto-Massage® DX jet
- 27 total jets
- Two lounge seats
- 7'9" x 6'2" x 33"
- 340 gallons

THE TRIUMPH™

Seating for 4



Lounge with Someone Special.

The Triumph is a beautifully designed double-lounge spa that comfortably fits four people. Enjoy our exclusive Moto-Massage® DX jet plus other options that deliver great hydrotherapy to your back, calves and feet. A spacious bench area seats two, and there's even a cooldown ledge—it all adds to the feeling of luxury in this feature-packed spa.

See detailed specifications for the Triumph on page 43.

THE PRODIGY®

Seating for 5



Mid-Size. Big on Comfort.

The Prodigy works well in both large and small spaces. It's a mid-size hot tub with open seating for five in a spacious interior. The well-placed entry step doubles as a cool-down seat when you're done enjoying the generous variety of hydrotherapy jets and our exclusive Moto-Massage DX jet.

See detailed specifications for the Prodigy on page 43.



Model Features

- FreshWater[™] Salt System ready
- Moto-Massage® DX jet
- 22 total jets
- Open seating
- 6'6" x 7' x 33"
- 290 gallons
- 115v/20amp or 230v/50amp



Model Features

- FreshWater[™] Salt System ready
- Moto-Massage® DX jet
- 22 total jets
- Lounge
- 7' x 5'5" x 33"
- 210 gallons

THE JETSETTER® LX

Seating for 3



Intimate Luxury.

The Jetsetter LX is ideal for those looking for a small luxury hot tub that offers all the features of a large spa. This rectangular hot tub is ideal for smaller patios, yards and decks, yet offers a 33" depth and enough room to comfortably seat three people.

See detailed specifications for the Jetsetter LX on page 43.

THE JETSETTER®

Seating for 3



Small Size. Generous Comfort.

Designed for easy installation, the Jetsetter is ideal for shoppers seeking a luxury spa that can operate on either 115 or 230 volts. This compact spa is also great for smaller areas with interior space to seat three people in comfort. Its 29" height also enables it to fit through a standard doorway.

See detailed specifications for the Jetsetter on page 43.



Model Features

- FreshWater[™] Salt System ready
- Moto-Massage® DX jet
- 14 total jets
- Lounge
- 7' x 5'5" x 29"
- 200 gallons
- 115v/20amp or 230v/50amp

	GRANDEE®	ENVOY®	VANGUARD®	ARIA°
Seat Capacity	7 adults	5 adults	6 adults	5 adults
Dimensions	8'4" x 7'7" x 38"/2.54m x 2.31m x .97m	7'9" x 7'7" x 38"/2.36m x 2.31m x .97m	7'3" x 7'3" x 36"/2.20m x 2.20m x .91m	7'3" x 7'3" x 36"/2.20m x 2.20m x .91m
Gallons	450 gallons/1,700 liters	390 gallons/1,475 liters	335 gallons/1,275 liters	325 gallons/1,225 liters
Dry Weight	940 lbs./425 kg	830 lbs./375 kg	695 lbs./315 kg	695 lbs./315 kg
Filled Weight*	5,920 lbs./2,685 kg filled*	4,960 lbs./2,250 kg filled*	4,540 lbs./2,070 kg filled*	4,280 lbs./1,940 kg filled*
Jets (with Stainless Steel Trim)	43 TOTAL JETS 2 Moto-Massage® DX jets (two nozzles each) 2 SoothingStream® jets 3 JetStream® jets 2 Rotary hydromassage jets 2 Directional hydromassage jets 30 Directional Precision® jets	43 TOTAL JETS 1 Moto-Massage® DX jet (two nozzles) 2 SoothingStream® jets 3 JetStream® jets 2 Rotary hydromassage jets 3 Directional hydromassage jets 10 HydroStream® jets 2 Rotary Precision® jets 19 Directional Precision® jets	38 TOTAL JETS 2 Moto-Massage® DX jets (two nozzles each) 2 SoothingStream® jets 2 JetStream® jets 2 Rotary hydromassage jets 1 Directional hydromassage jets 27 Directional Precision® jets	35 TOTAL JETS 1 Moto-Massage® DX jets (two nozzles) 2 SoothingStream® jets 2 JetStream® jets 2 Rotary hydromassage jets 5 Directional hydromassage jets 4 HydroStream® jets 18 Directional Precision® jets
Water Feature	BellaFontana®	BellaFontana®	BellaFontana®	BellaFontana®
Water Care System (optional)	FreshWater™ Salt System	FreshWater [™] Salt System	FreshWater™ Salt System	FreshWater [™] Salt System
Pumps	Pump 1 - Wavemaster® 9000; one-speed, 2.5 HP continuous duty, 5.2 HP breakdown torque Pump 2 -Wavemaster® 9200; two-speed, 2.5 HP continuous duty, 5.2 HP breakdown torque	Pump 1 - Wavemaster® 9000; one-speed, 2.5 HP continuous duty, 5.2 HP breakdown torque Pump 2 -Wavemaster® 8200; two-speed, 2.0 HP continuous duty, 4.0 HP breakdown torque	Pump 1 - Wavemaster® 9000; one-speed, 2.5 HP continuous duty, 5.2 HP breakdown torque Pump 2 - Wavemaster® 8200; two-speed, 2.0 HP continuous duty, 4.0 HP breakdown torque	Pump 1 Wavemaster® 8000; one-speed, 2.0 HP continuous duty, 4.0 HP breakdown torque Pump 2 - Wavemaster® 9200; two-speed, 2.5 HP continuous duty, 5.2 HP breakdown torque
Circulation Pump	SilentFlo 5000® for quiet, continuous filtration	SilentFlo 5000® for quiet, continuous filtration	SilentFlo 5000® for quiet, continuous filtration	SilentFlo 5000° for quiet, continuous filtration
Effective Filtration Area	325 sq. ft., top loading Tri-X® filters, 100% no-bypass filtration	325 sq. ft., top loading Tri-X° filters, 100% no-bypass filtration	325 sq. ft., top loading Tri-X® filters, 100% no-bypass filtration	325 sq. ft., top loading Tri-X° filters, 100% no-bypass filtration
Control System	IQ 2020° with wireless remote control 230v/50amp, 60Hz, includes G.F.C.I. protected sub-panel	IQ 2020° with wireless remote control 230v/50amp, 60Hz, includes G.F.C.I. protected sub-panel	IQ 2020° with wireless remote control 230v/50amp, 60Hz, includes G.F.C.I. protected sub-panel	IQ 2020° with wireless remote control 230v/50amp, 60Hz, includes G.F.C.I. protected sub-panel
Lighting System	Luminescence® multicolor four-zone	Luminescence® multicolor four-zone	Luminescence® multicolor four-zone	Luminescence® multicolor four-zone
Heater	No-Fault®, 4,000w/230v	No-Fault®, 4,000w/230v	No-Fault®, 4,000w/230v	No-Fault®, 4,000w/230v
Cover	3.5" to 2.5" tapered, 2 lb. density foam core, with hinge seal in Chocolate or Slate	3.5" to 2.5" tapered, 2 lb. density foam core, with hinge seal in Chocolate or Slate	3.5" to 2.5" tapered, 2 lb. density foam core, with hinge seal in Chocolate or Slate	3.5" to 2.5" tapered, 2 lb. density foam core, with hinge seal in Chocolate or Slate
Color Options	See Page 32	See Page 32	See Page 32	See Page 32

^{*} Includes water and 7 adults weighing 175 lbs. each Export models available in 240v, 50Hz, 1500w heater

^{*} Includes water and 5 adults weighing 175 lbs. each Export models available in 240v, 50Hz, 1500w heater

^{*} Includes water and 6 adults weighing 175 lbs. each Export models available in 240v, 50Hz, 1500w heater

^{*} Includes water and 5 adults weighing 175 lbs. each Export models available in 240v, 50Hz, 1500w heater

SOVEREIGN®	TRIUMPH™	PRODIGY°	JETSETTER°LX	JETSETTER°
6 adults	4 adults	5 adults	3 adults	3 adults
6'8" x 7'9" x 33"/2.03m x 2.36m x .84m	7'9" x 6'2" x 33"/2.36m x 1.88m x .84m	6'6" x 7' x 33"/1.98m x 2.13m x .84m	7' x 5'5" x 33"/2.13m x 1.65m x .84m	7' x 5'5" x 29"/2.13m x 1.65m x .74m
315 gallons/1,200 liters	340 gallons/1,275 liters	290 gallons/1,100 liters	210 gallons/800 liters	200 gallons/750 liters
610 lbs./275 kg	525 lbs./240 kg	540 lbs./245 kg	480 lbs./220 kg	455 lbs./205 kg
4,290 lbs./1945 kg filled*	4,060 lbs./1,840 kg filled*	3,835 lbs./1,740 kg filled*	2,755 lbs./1,250 kg filled*	2,650 lbs./1,200 kg filled*
28 TOTAL JETS 1 Moto-Massage® DX jet (two nozzles) 2 SoothingStream® jets 1 JetStream® jets 2 Rotary hydromassage jets 3 Directional hydromassage jets 18 Directional Precision® jets	27 TOTAL JETS 1 Moto-Massage® DX jet (two nozzles) 2 SoothingStream® jets 4 HydroStream® jets 1 JetStream® jet 18 Directional hydromassage jets	22 TOTAL JETS 1 Moto-Massage® DX jet (two nozzles) 2 SoothingStream® jets 1 JetStream® jets 2 Rotary hydromassage jets 1 Directional hydromassage jets 14 Directional Precision® jets	22 TOTAL JETS 1 Moto-Massage® DX jet (two nozzles) 1 JetStream® jet 2 Rotary hydromassage jets 1 Directional hydromassage jet 4 HydroStream® jets 12 Directional Precision® jets	14 TOTAL JETS 1 Moto-Massage® DX jet (two nozzles) 1 JetStream® jets 2 Rotary hydromassage jets 1 Directional hydromassage jets 4 HydroStream® jets 4 Directional Precision® jets
BellaFontana [®]	None	None	None	None
FreshWater™ Salt System	FreshWater™ Salt System	FreshWater™ Salt System	FreshWater™ Salt System	FreshWater™ Salt System
Jet Pump - Wavemaster® 9200; two-speed, 2.5 HP continuous duty, 5.2 HP breakdown torque	Jet Pump - Wavemaster® 9000; one-speed, 2.5 HP continuous duty, 5.2 HP breakdown torque	Jet Pump - Wavemaster® 7000; one-speed, 1.65 HP continuous duty, 3.5 HP breakdown torque	Jet Pump - Wavemaster® 9000; one-speed, 2.5 HP continuous duty, 5.2 HP breakdown torque	Jet Pump - Wavemaster® 7000; one-speed, 1.65 HP continuous duty, 3.5 HP breakdown torque
SilentFlo 5000° for quiet, continuous filtration	SilentFlo 5000° for quiet, continuous filtration	SilentFlo 5000° for quiet, continuous filtration	SilentFlo 5000° for quiet, continuous filtration	SilentFlo 5000° for quiet, continuous filtration
195 sq. ft., top loading Tri-X® filters, 100% no-bypass filtration	195 sq. ft., top loading Tri-X® filters, 100% no-bypass filtration	195 sq. ft., top loading Tri-X® filters, 100% no-bypass filtration	195 sq. ft., top loading Tri-X° filters, 100% no-bypass filtration	195 sq. ft., top loading Tri-X° filters, 100% no-bypass filtration
IQ 2020° with wireless remote control 230v/50amp, 60Hz, includes G.F.C.I. protected sub-panel	IQ 2020° with wireless remote control 230v/50amp, 60Hz, includes G.F.C.I. protected sub-panel	IQ 2020° with wireless remote control, 115v/20amp, (includes G.F.C.I. protected power cord) or 230v/50amp, 60Hz	IQ 2020° with wireless remote control 230v/50amp, 60Hz, includes G.F.C.I. protected sub-panel	IQ 2020° with wireless remote control, 115v/20amp, (includes G.F.C.I. protected power cord) or 230v/50amp, 60Hz
Luminescence® multicolor four-zone	Luminescence® multicolor four-zone	Luminescence® multicolor four-zone	Luminescence® multicolor four-zone	Luminescence® multicolor four-zone
No-Fault®, 6,000w/230v	No-Fault®, 6,000w/230v	No-Fault®, 1,500w/115v or 6,000w/230v	No-Fault®, 6,000w/230v	No-Fault®, 1,500w/115v or 6,000w/230v
3.5" to 2.5" tapered, 2 lb. density foam core, with hinge seal in Chocolate or Slate	3.5" to 2.5" tapered, 2 lb. density foam core, with hinge seal in Chocolate or Slate	3.5" to 2.5" tapered, 2 lb. density foam core, with hinge seal in Chocolate or Slate	3.5" to 2.5" tapered, 1.5 lb. density foam core, with hinge seal in Chocolate or Slate	3.5" to 2.5" tapered, 1.5 lb. density foam core, with hinge seal in Chocolate or Slate
See Page 32	See Page 32	See Page 32	See Page 32	See Page 32
* Includes water and 6 adults weighing 175 lbs. each Export models available in 240v, 50Hz, 1500w heater	* Includes water and 4 adults weighing 175 lbs. each Export models available in 240v, 50Hz, 1500w heater	* Includes water and 5 adults weighing 175 lbs. each **G.F.C.I. protected sub-panel required in 230v mode Export models available in 240v, 50Hz, 1500w heater	* Includes water and 3 adults weighing 175 lbs. each Export models available in 240v, 50Hz, 1500w heater	* Includes water and 3 adults weighing 175 lbs. each **G.F.C.I. protected sub-panel required in 230v mode Export models available in 240v, 50Hz, 1500w heater



Visit our website: hotspring.com

Follow us on social media:



@HotSpringSpas



@HotSpringSpas



@hotspring_spas



/hotspringspas

#HotSpringSpas



We print our brochures on only Forest Stewardship Council (FSC) paper. Printed in the USA on recycled paper that contains 10% post-consumer waste and is FSC certified. FSC ensures that the paper in our brochures contains fiber from well-managed and responsibly harvested forests. Please pass this catalog on or recycle again.



© 2019 Watkins Wellness, 1280 Park Center Drive, Vista, California 92081. All rights reserved. Specifications, colors, and surface materials subject to change without notice. Not all features are available on all products. Printed in USA. Hot Spring, Highlife, Grandee, Envoy, Aria, Vanguard, Sovereign, Prodigy, Jetsetter, The Absolute Best Hot Tub Ownership Experience, Every Day Made Better, ACE, BellaFontana, Clean Screen, Comfort Control, Connextion, CoolZone, CoverGradle, Earth Smart, Energy Smart, EverFresh, Everwood, FootWell, FreshWater, FreshWat











